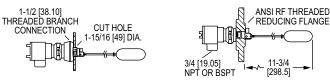
SERIES L4 | W.E. ANDERSON™ BY DWYER FLOTECT® FLOAT SWITCH

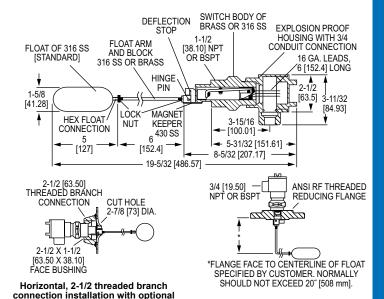
Magnetically Operated Switch, Leak Proof Body, Explosion-Proof

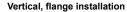




Horizontal, flange installation









Dwyer

The Series L4 Flotect® Float Switch is a rugged and reliable float switch which operates automatically to indicate tank level

FEATURES/BENEFITS

- Unique magnetically actuated switching design gives superior performance
- No bellows, springs, or seals to fail
 Free-swinging float attracts a magnet within the solid metal switch body, actuating a snap switch by means of a simple lever arm
- · Float arm hinge design limits the arm angle to prevent vertical hang up

APPLICATIONS

- Direct pump control for maintaining level Automatic tank dump operations
- Level control

OPTIONS

- Valve control
- Level alarm in sumps, scrubber systems, hydro-pneumatic tanks, boilers, and water/ wastewater treatment processes

To order	Post total	
add suffix:	Description	
-D	DPDT contacts	
-NH	No housing	
-MV	Gold plated contacts for dry circuits (see electrical rating in	
	specifications, no listings or approvals)	
-MT	High temperature rated 400°F (204°C) (see electrical rating in	
	specifications, no listings or approvals)	
-TRI	Time delay relay with 2 SPDT contacts, adjustable from 0-1 to 0-31	
	minutes (increasing flow)	
-TRD	Time delay relay with 2 SPDT contacts, adjustable from 0-1 to 0-31	
	minutes (decreasing flow) (no listings or approvals)	
-316	*316 SS magnet keeper option to replace standard 430 SS	
-AT	ATEX compliant construction	
-IEC	IECEx certified construction	
-TOP	Top mounted for vertical flange installation [distance from flange face	
	to centerline of float to be specified, 20" (508 mm) max]	
-50	Optional float (2-1/2" spherical) 304 SS rated 50 psig (3.5 bar) and 0.5	
	min. s.g.	
-150	Optional float (2-1/2" spherical) 316 SS rated 150 psig (10.3 bar) and	
	0.7 min. s.g.	
-300	Optional float (2-1/2" spherical) 304 SS rated 300 psig (20.7 bar) and	
	0.7 min. s.g.	
-BSPT	1-1/2" female BSPT process connection	
*316 SS body and float with 430 SS magnet keeper (wetted part).		

Consult factory for price and availability of fittings for L4 installation.

Threaded branch connection, bushings, and flanges are available in a variety of sizes and materials

SPECIFICATIONS

Service: Liquids compatible with wetted materials.

2-1/2 [64] spherical float

Wetted Materials: Float and Rod: 316 SS; Body: Brass or 316 SS standard; Magnet Keeper: 430 SS standard, 316 SS or nickel optional.

Temperature Limits: 4 to 275°F (-20 to 135°C) standard, MT high temperature

option 400°F (205°C) [MT option not UL, CSA, ATEX or IECEx]. ATEX and IECEx options: Ambient temperature -4 to 163°F (-20 to 73°C); Process temperature -4 to 163°F (-20 to 73°C).

163°F (-20 to 73°C).

Pressure Limit: Brass body 1000 psig (69 bar), 316 SS body 2000 psig (138 bar).

Standard float rated 100 psig (6.9 bar). For other floats, see options.

Enclosure Rating: Weatherproof and Explosion-proof. **Listed with UL and CSA for Class I, Groups C and D; Class II, Groups E, F, and G.

ATEX (€ 2813 ﴿ B) II 2 G Ex db IIB T6 Gb -20°C≤Tamb≤73°C.

-20°C≤Process Temp≤73°C.

EU-Type Certificate No.: KEMA 03 ATEX 2383.

ATEX Standards: EN 60079-0:2012+A11:2013.

IECEX Certified: For Ex db IIB T6 Gb -20°C≤Tamb≤73°C. -20°C≤Process

Temps73°C.

Temp≤73°C

Temps/73°C.
IECEX Cetrificate of Conformity: IECEx DEK 11.0071.
IECEX Setrificate of Conformity: IECEX DEK 11.0071.
IECEX Standards: IEC 60079-0:2011; IEC 60079-1:2014.

Switch Type: SPDT snap switch standard, DPDT snap switch optional.

Electrical Rating: UL, FM, ATEX and IECEX models: 10 A @ 125/250 VAC (V~).

CSA models: 5 A @ 125/250 VAC (V~); 5 A res., 3 A ind. @ 30 VDC (V---). MV option: 1 A @ 125 VAC (V~); 1 A res., 5 A ind. @ 30 VDC (V---). MT option: 5 A @ 125/250 VAC (V~). [MT and MV option not UL, CSA, FM, ATEX or IECEX].

Electrical Connections: UL and CSA models: 16 AWG, 6" (152 mm) long. ATEX and IECEX unit: terminal block.

Conduit Connection: 3/4" (19 05 mm) female NPT standard or M25 with -BSPT.

Conduit Connection: 3/4" (19.05 mm) female NPT standard or M25 with -BSPT

Process Connection: 1-1/2" (38.10 mm) male NPT or 1-1/2" (38.10 mm) male BSPT standard, 2-1/2" (63.50 mm) male NPT or 2-1/2" (63.50 mm) male BSPT

standard optional floats. Mounting Orientation: Horizontal installation standard, optional vertical top mount. **Dead Band:** 3/4" (19 mm) for standard float.

Specific Gravity: 0.7 minimum with standard float. For other floats see model

Weight: 4 lb 9 oz (2.07 kg).

Agency Approvals: ATEX, CE, CSA, FM, IECEx, UL**.

*No housing option (-NH) has no approvals.

MODEL CHART			
Model	Description	Process Connection	
L4	Brass body, side wall mounting	NPT	
L4-NH**	Brass body, side wall mounting, no housing	NPT	
L4-SS	316 SS* body, sidewall mounting	NPT	
L4-SS-NH**	316 SS* body, sidewall mounting, no housing	NPT	
L4-BSPT	Brass body, side wall mounting	BSPT	
L4-SS-BSPT	316 SS* body, sidewall mounting	BSPT	
*240.00 hadis and flact with 420.00 magnet because (see the disent)			

316 SS body and float with 430 SS magnet keeper (wetted part). **No housing option (-NH) has no approvals

USA: California Proposition 65

△WARNING: Cancer and Reproductive Harm - www.P65Warnings.ca.gov